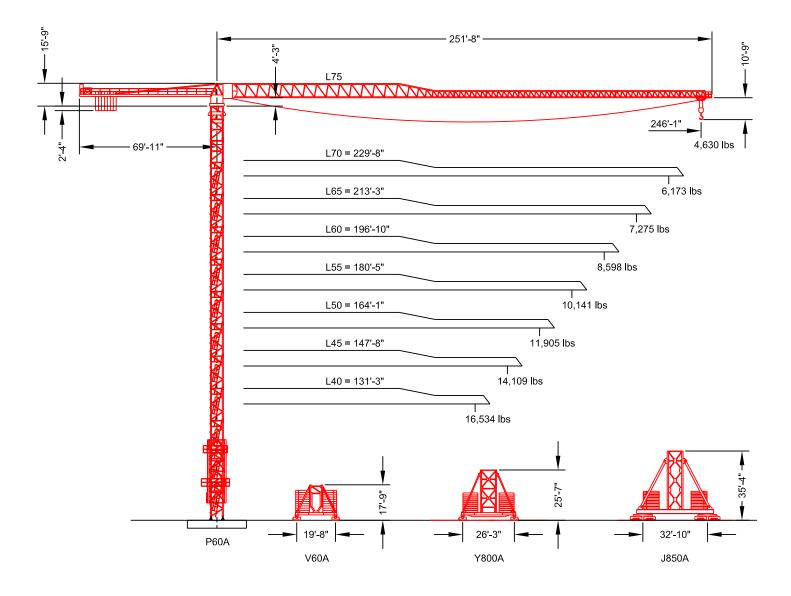
MDT302-L16

Maximum Capacity = 35,274 lbs



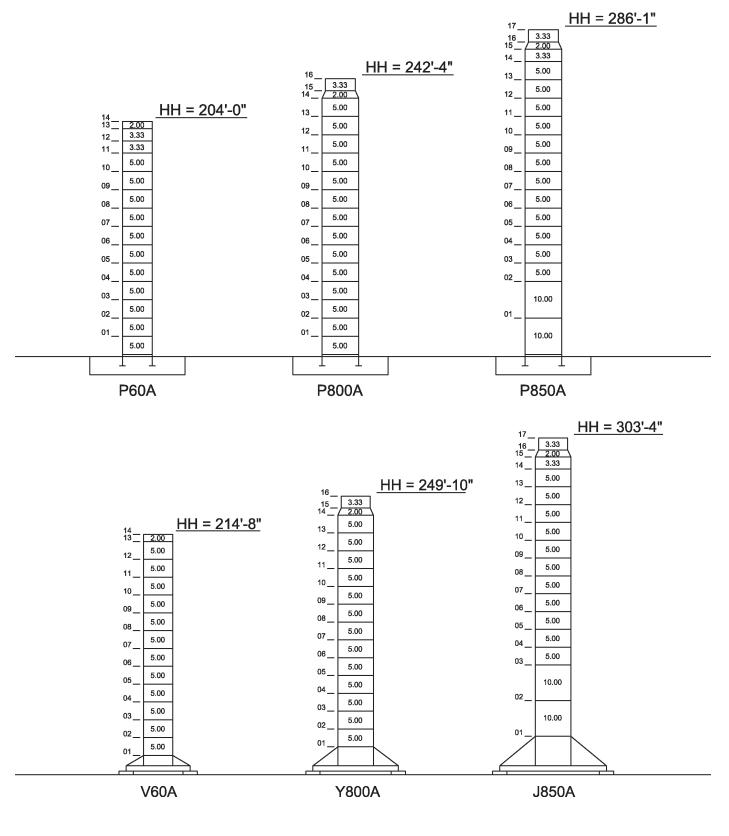
Note: Tip capacities are dependent on certain trolley types.

F.E.M. 1.001





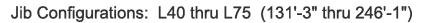
Maximum Free-Standing Hook Heights

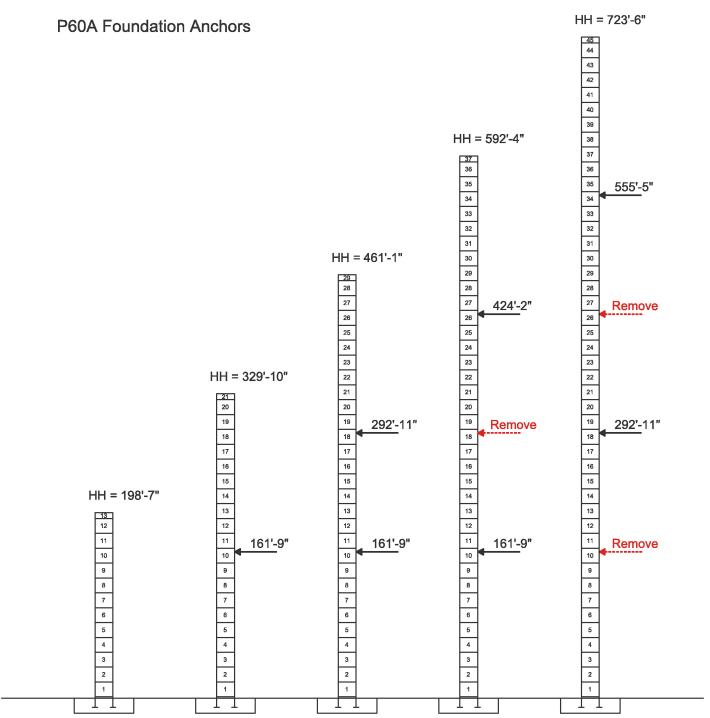




MDT302-L16

External Climbing







MDT302-L16

Rated Load Chart



SM-DM Trolley

Capacity (lbs)												
Hook	Jib Lengths											
Radius	246'-1''	229'-8''	213'-3''	196'-10''	180'-5''	164'-1"	147'-8"	131'-3"				
20'-0"	35,274	35,274	35,274	35,274	35,274	35,274	35,274	35,274				
30'-0"	35,274	35,274	35,274	35,274	35,274 35,274		35,274	35,274				
40'-0"	r-0" 35,274 35,274 35,274		35,274	35,274	35,274	35,274	35,274	35,274				
50'-0''	34,364	35,274	35,274	35,274	35,274	35,274	35,274	35,274				
60'-0''	27,829	31,983	33,594	35,274	35,274	35,274	35,274	35,274				
70'-0"	23,267	26,794	28,162	29,627	31,024	32,191	33,441	34,024				
80'-0"	19,903	22,967	24,155	25,428	26,642	27,655	28,742	29,248				
90'-0"	" 17,318 20,027 2 ⁻		21,078	22,203	23,276	24,172	25,132	25,580				
100'-0''	15,271	17,699	18,640	19,648	20,610	21,412	22,273	22,674				
110'-0"	13,609	15,808	16,661	17,574	18,445	19,173	19,952	20,315				
120'-0"	12,234 14,243		15,023	15,857	16,654	17,318	18,031	18,363				
130'-0''	11,076	12,926	13,644	14,412	15,146	15,758	16,414	16,719				
131'-3"	10,946	12,778	13,489	14,250	14,976	15,582	16,232	16,534				
140'-0''	10,088	11,803	12,468	13,180	13,859	14,426	15,034					
147'-8''	9,426	11,050	11,679	12,354	12,997	13,534	14, 109					
150'-0''	9,235	10,833	11,452	12,116	12,748	13,277						
160'-0"	8,492	9,987	10,567	11,188	11,780	12,274						
164'-1''	8,217	9,675	10,240	10,845	11,423	11,905						
170'-0''	7,838	9,243	9,788	10,371	10,928							
180'-0''	7,258	8,583	9,097	9,648	10,173							
180'-5''	7,233	8,556	9,068	9,617	10,141							
190'-0''	6,740	7,995	8,481	9,002								
196'-10"	6,417	7,626	8,096	8,598								
200'-0"	6,275	7,466	7,927									
210'-0"	5,856	6,988	7,428									
213'-3"	5,728	6,843	7,275									
220'-0"	5,475	6,555	-									
229'-8"	5,139	6,173										
230'-0"	5,127	-										
240'-0"	4,810											
246'-1"	4,630											

Max. Load Radius													
From	9'-6"	9'-6"	9'-6''	9'-6''	9'-6''	9'-6"	9'-6"	9'-6"					
То	48'-11''	55'-1"	57'-6''	60'-1''	62'-6"	64'-7"	66'-9"	67'-10"					

Notes:

1. The above load chart was calculated using the SM-DM trolley system.

2. Values above the red line can be achieved with 4-part line configuration only.





Mechanical Data

			2-part (lifting) 4-part (lifting)														
Function	Hoist Type	Speed vs Weight	1st Gear	2nd Gear	3rd Gear	4th Gear	5th Gear	6th Gear	1st Gear	2nd Gear	3rd Gear	4th Gear	5th Gear	6th Gear	Motor (hp)	Motor (kW)	Rope Length (ft)
11.54	75 LVF 40 Optima	ft/min Ibs	9 17,637	37 17,637	112 17,637	145 13,228	201 8,818	296 4,409	5 35,274	19 35,274	56 35,274	73 26,455	102 17,637	148 8,818	75	55	2,001
Hoist	108 LBR 40	ft/min Ibs	125 17,637	198 12,128	318 7,607	505 4,410			63 35,274	100 24,255	159 15,215	253 8,820			108	79	2,854
Tasllau	6 DVF 4	ft/min	138 (35,274 lbs) / 276 (17,637 lbs) / 329 (8,818 lbs)										5.5	4.0			
Trolley	DV - 9.0	ft/min	285											12	9.0		
Swing	RVF 163 Optima +	rpm	0.70											3 x 7.5	3 x 5.5		
Swing	R - 13	rpm												10 - L50 55 - L75	2 x 7.1 3 x 7.1	2 x 5.3 3 x 5.3	

Power Requirements: 480 V (+6% or -10%) 60 Hz measured at turn table.

Amperage: 75 LVF 40: 127 Amp (3 phase service with ground)

Amperage: 108 LBR 40: 157 Amp (3 phase service with ground)

Notes:

1. Hoist speeds with "Optima" hoist units are 25% faster than the speeds listed above when lowering the hook.

2. Values given under "Rope Length" are for drum spooling capacity only.







Constant improvement and engineering progress make it necessary that we reserve the right to make specification, equipment, and price changes without notice. Illustrations shown may include optional equipment and accessories, and may not include all standard equipment. Product brochures are for illustration purposes only. Contact the manufacturer or consult the operation manual for specific details concerning this product.

Manitowoc Crane Group - Americas

Shady Grove, Pennsylvania Facility 1565 Buchanan Trail East Shady Grove, PA 17256-0021, USA Tel: [Int + 001] 717 597 8121 Fax: [Int + 001] 717 597 4062



MDT302-L16